## Q1 Listed below are amenities that could be included at Horizon West Regional Park. Please check ALL the amenities you would most like to have at this park.

Answered: 324 Skipped: 4

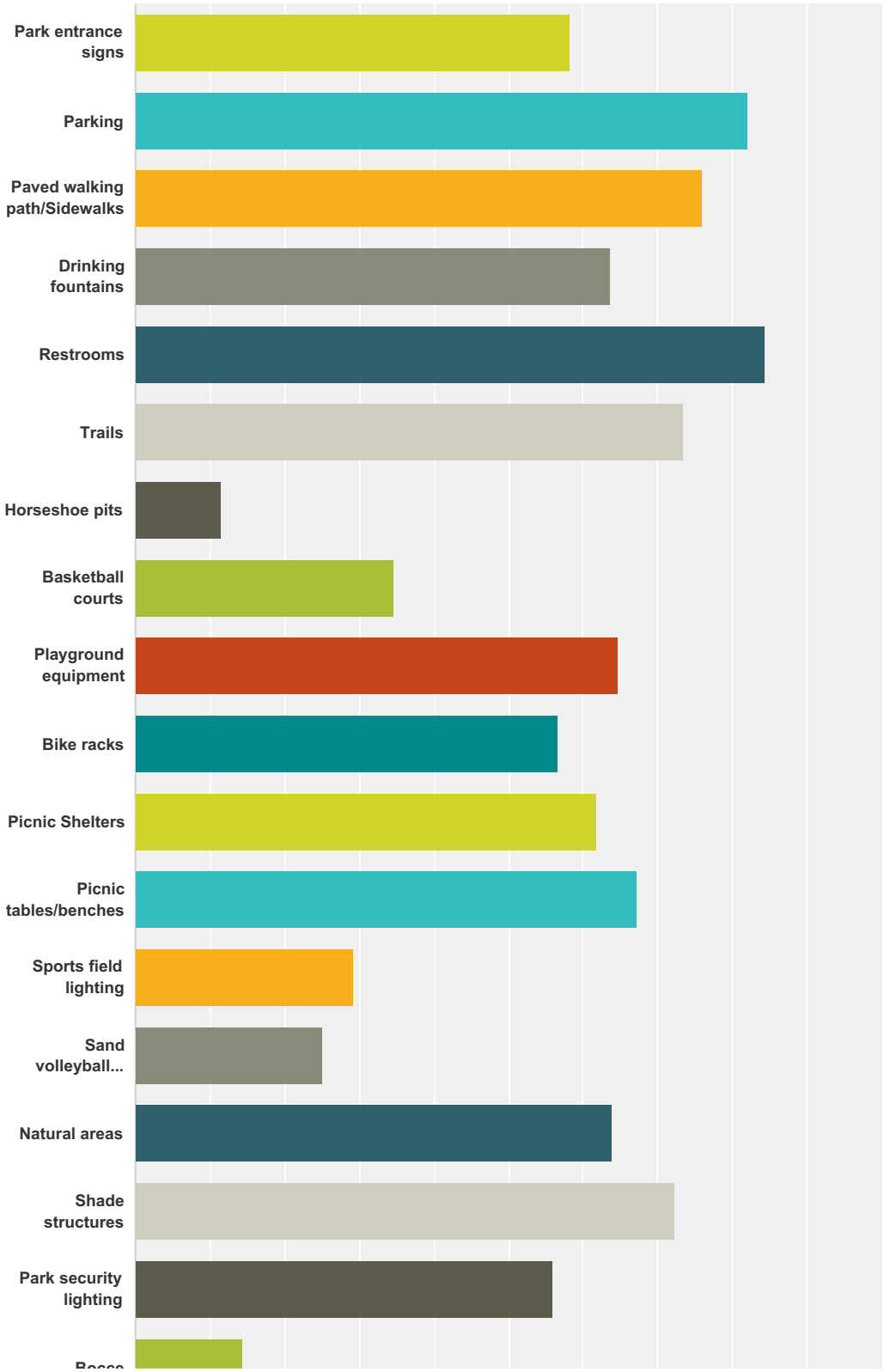

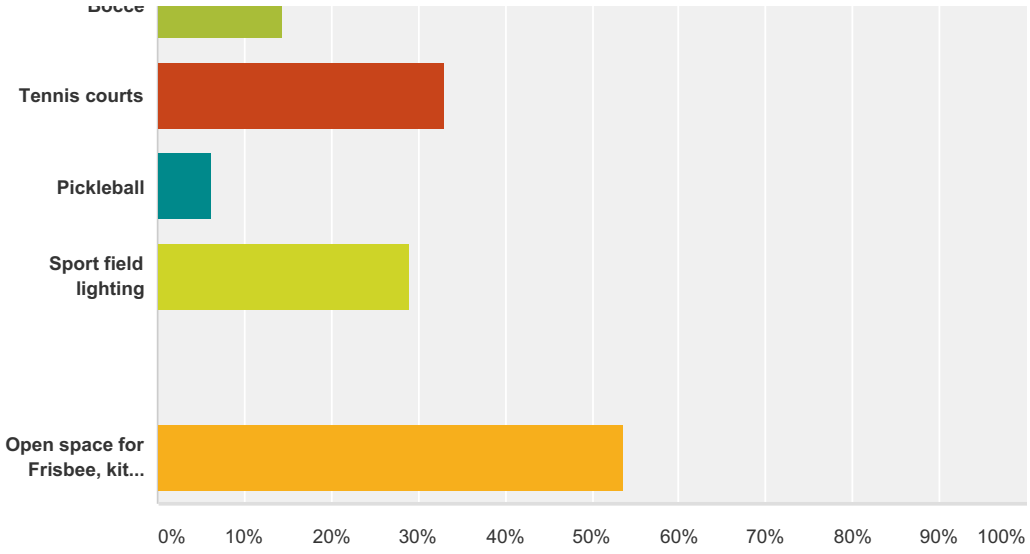


| Answer Choices | Responses | |
|---|---|---|
| Park entrance signs | **58.33%** | 189 |
| Parking | **82.10%** | 266 |
| Paved walking path/Sidewalks | **75.93%** | 246 |
| Drinking fountains | **63.58%** | 206 |
| Restrooms | **84.26%** | 273 |
| Trails | **73.46%** | 238 |
| Horseshoe pits | **11.42%** | 37 |
| Basketball courts | **34.57%** | 112 |
| Playground equipment | **64.81%** | 210 |
| Bike racks | **56.48%** | 183 |
| Picnic Shelters | **61.73%** | 200 |
| Picnic tables/benches | **67.28%** | 218 |
| Sports field lighting | **29.32%** | 95 |
| Sand volleyball courts | **25.00%** | 81 |
| Natural areas | **63.89%** | 207 |
| Shade structures | **72.22%** | 234 |
| Park security lighting | **55.86%** | 181 |
| Bocce | **14.51%** | 47 |
| Tennis courts | **33.02%** | 107 |
| Pickleball | **6.17%** | 20 |
| | | |
| Sport fields | **38.27%** | 124 |

| | | |
|---|---|---|
| Open space for Frisbee, kite flying, and field sports practice | **53.70%** | 174 |
| **Total Respondents: 324** | | |

## Q2 Which FOUR of the following facilities are MOST IMPORTANT for Orange County to provide

Answered: 326 Skipped: 2

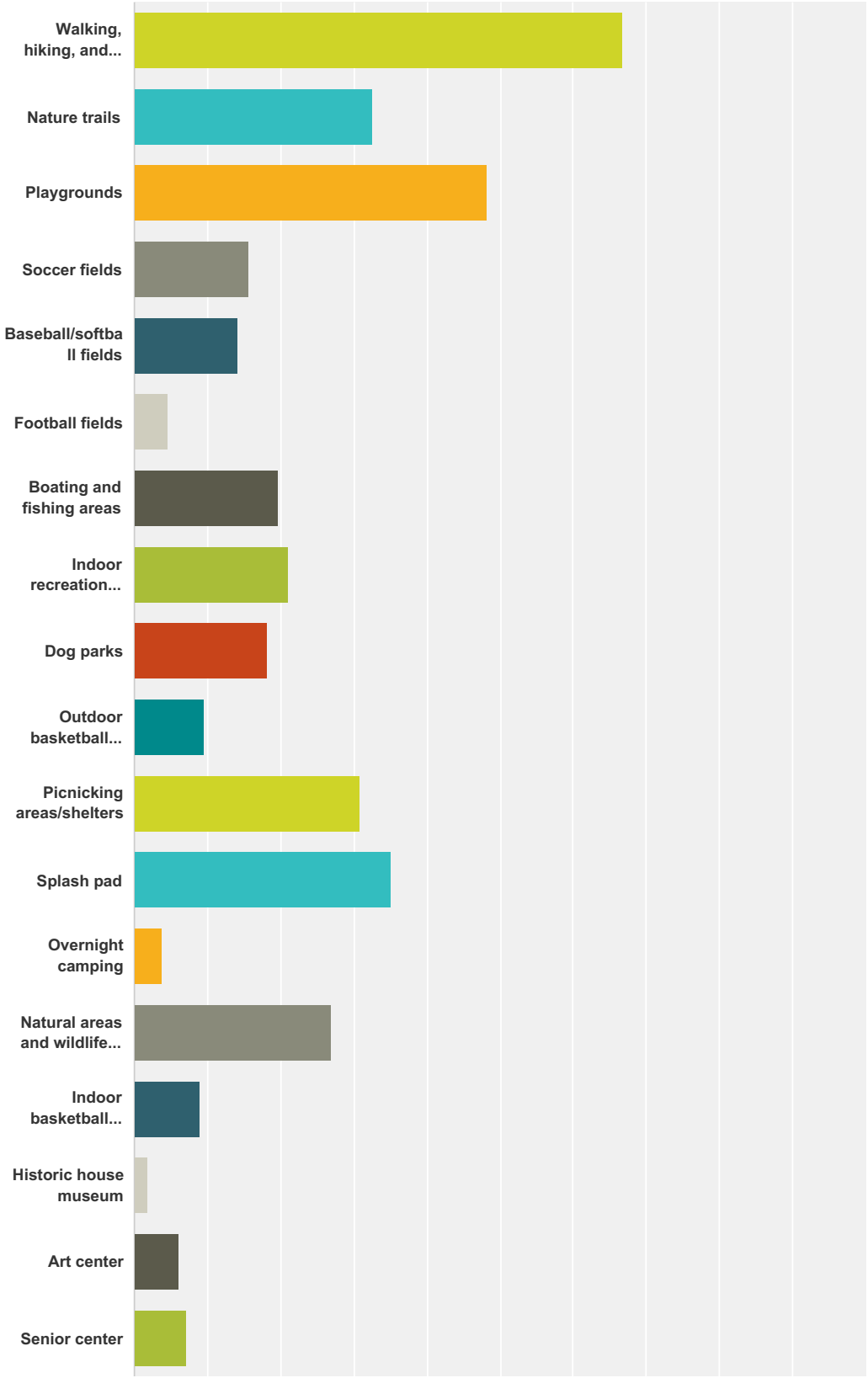

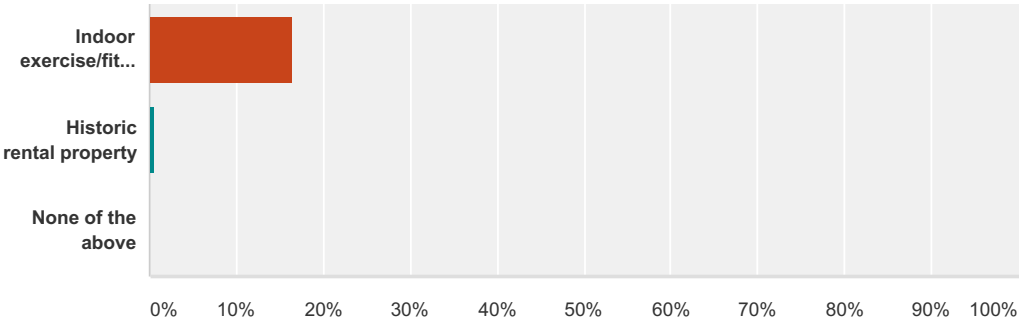


| Answer Choices | Responses | |
|---|---|---|
| Walking, hiking, and biking trails | **66.87%** | 218 |
| Nature trails | **32.52%** | 106 |
| Playgrounds | **48.16%** | 157 |
| Soccer fields | **15.64%** | 51 |
| Baseball/softball fields | **14.11%** | 46 |
| Football fields | **4.60%** | 15 |
| Boating and fishing areas | **19.63%** | 64 |
| Indoor recreation centers | **21.17%** | 69 |
| Dog parks | **18.10%** | 59 |
| Outdoor basketball courts | **9.51%** | 31 |
| Picnicking areas/shelters | **30.98%** | 101 |
| Splash pad | **34.97%** | 114 |
| Overnight camping | **3.68%** | 12 |
| Natural areas and wildlife habitats | **26.99%** | 88 |
| Indoor basketball courts | **8.90%** | 29 |
| Historic house museum | **1.84%** | 6 |
| Art center | **6.13%** | 20 |
| Senior center | **7.06%** | 23 |
| Indoor exercise/fitness center | **16.56%** | 54 |
| Historic rental property | **0.61%** | 2 |
| None of the above | **0.00%** | 0 |
| **Total Respondents: 326** | | |

## Q3 Which FOUR of the programs from the list below are MOST IMPORTANT to your household?

Answered: 325 Skipped: 3

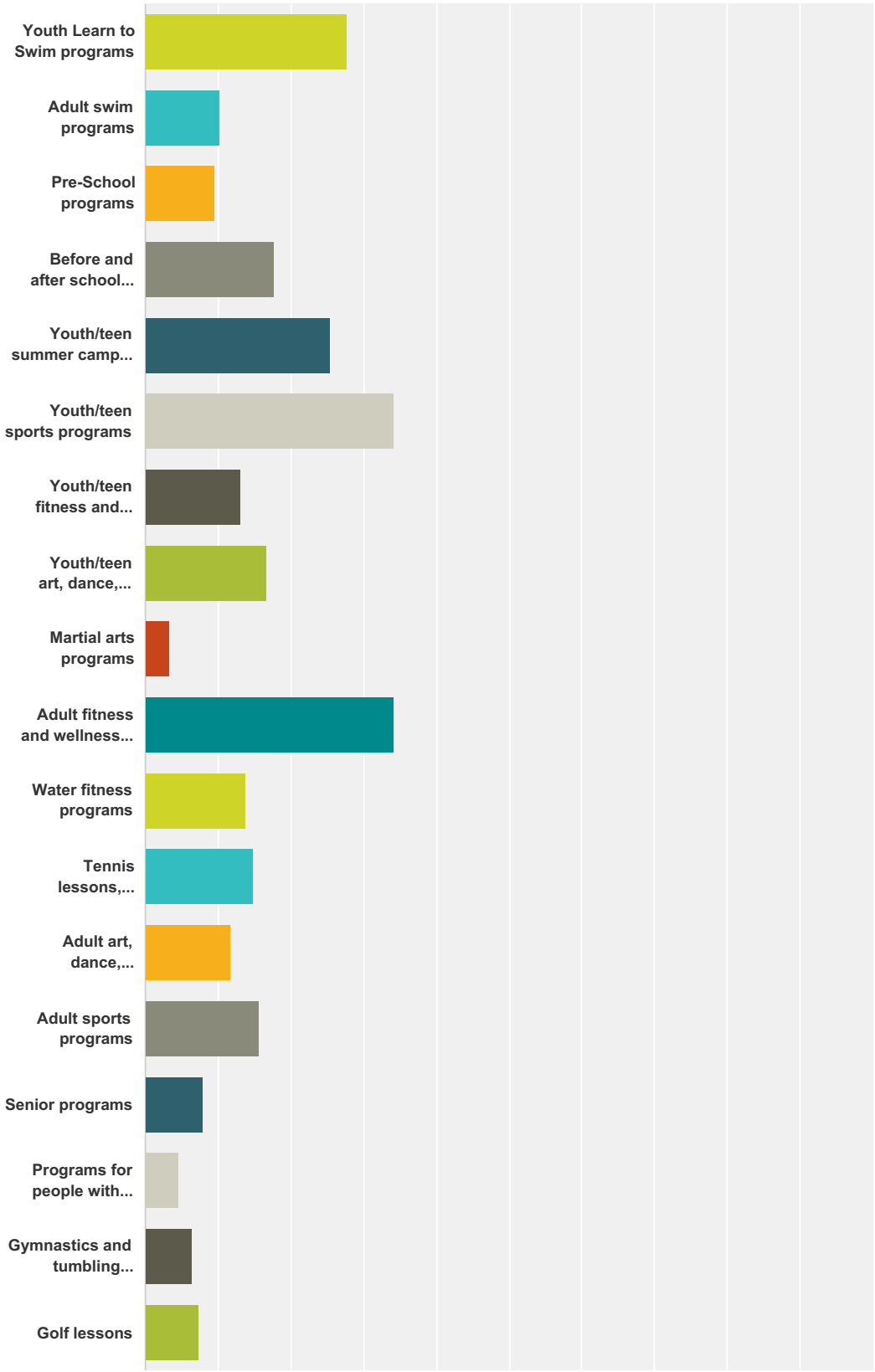

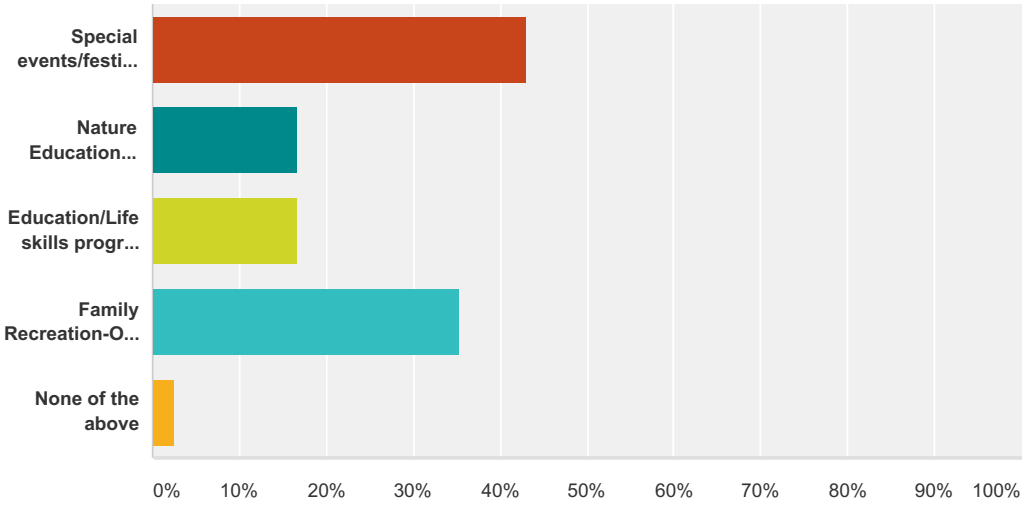


| Answer Choices | Responses | |
|---|---|---|
| Youth Learn to Swim programs | **27.69%** | 90 |
| Adult swim programs | **10.15%** | 33 |
| Pre-School programs | **9.54%** | 31 |
| Before and after school programs | **17.85%** | 58 |
| Youth/teen summer camp programs | **25.54%** | 83 |
| Youth/teen sports programs | **34.15%** | 111 |
| Youth/teen fitness and wellness programs | **13.23%** | 43 |
| Youth/teen art, dance, performing arts | **16.62%** | 54 |
| Martial arts programs | **3.38%** | 11 |
| Adult fitness and wellness programs | **34.15%** | 111 |
| Water fitness programs | **13.85%** | 45 |
| Tennis lessons, clinics, and leagues | **14.77%** | 48 |
| Adult art, dance, performing arts | **11.69%** | 38 |
| Adult sports programs | **15.69%** | 51 |
| Senior programs | **8.00%** | 26 |
| Programs for people with disabilities | **4.62%** | 15 |
| Gymnastics and tumbling programs | **6.46%** | 21 |
| Golf lessons | **7.38%** | 24 |
| Special events/festivals | **43.08%** | 140 |
| Nature Education programs | **16.62%** | 54 |
| Education/Life skills programs such as cooking, budgeting, carpentry | **16.62%** | 54 |
| Family Recreation-Outdoor Adventure programs | **35.38%** | 115 |
| None of the above | **2.46%** | 8 |

| Total Respondents: 325 | |
|---|---|

## Q4 Orange County has many options regarding developing open space for parks and recreation purposes. From the following list, please indicate the TWO open space options that you and members of your household would support the most.

Answered: 321 Skipped: 7

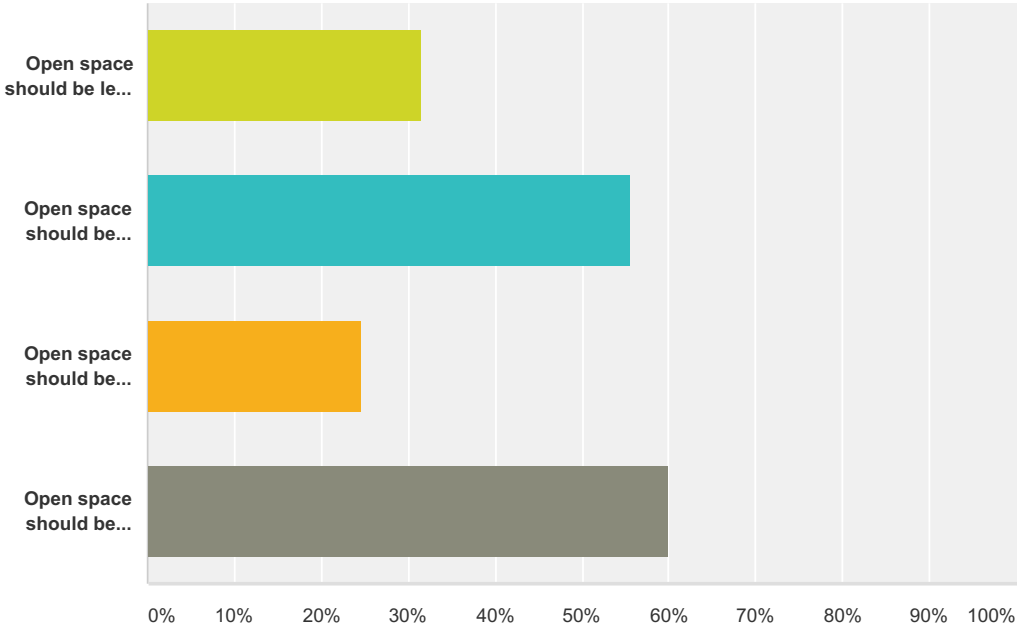


| Answer Choices | Responses | |
|---|---|---|
| Open space should be left undeveloped for future generations | **31.46%** | 101 |
| Open space should be improved for passive use, i.e. trails, picnicking, shelters. | **55.45%** | 178 |
| Open space should be improved for active use, i.e. baseball, soccer, football, etc. | **24.61%** | 79 |
| Open space should be improved for both passive (trails, picnicking) and active (baseball, soccer, football fields usages). | **59.81%** | 192 |
| **Total Respondents: 321** | | |

## Q5 Counting yourself, how many people in your household are:

Answered: 324 Skipped: 4

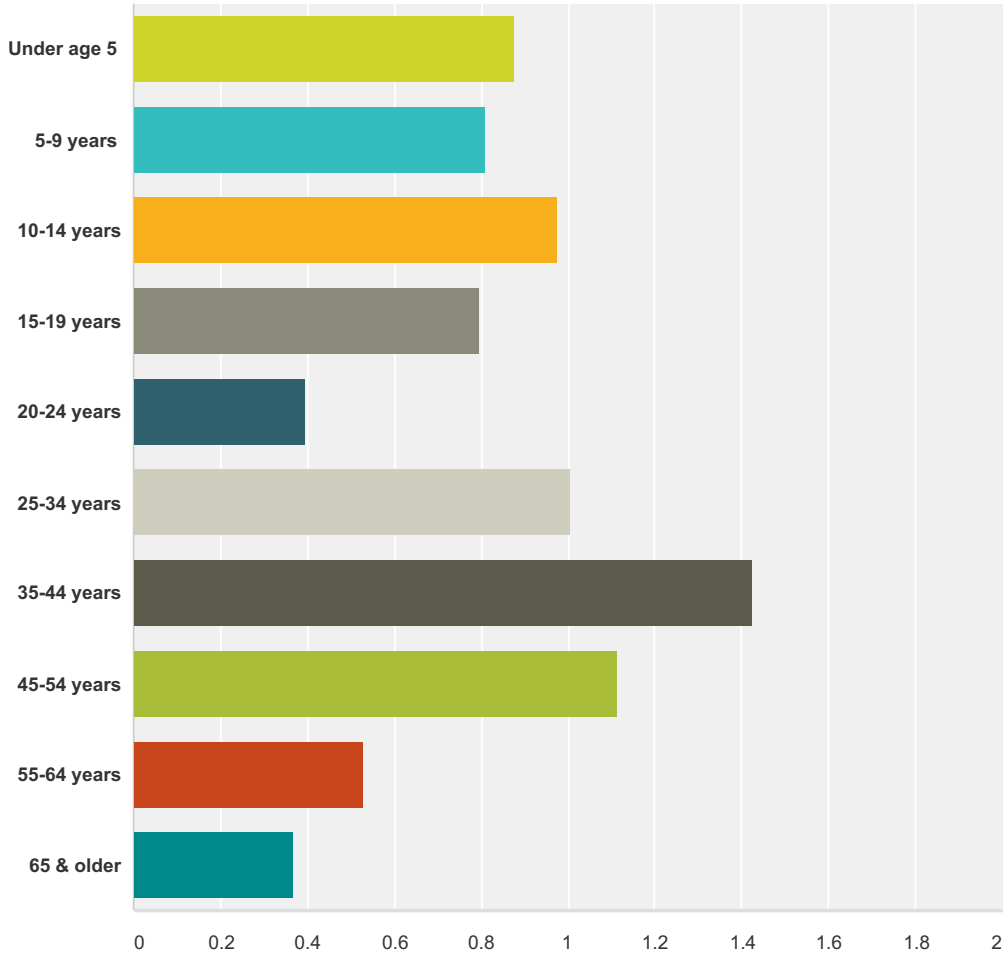


| Answer Choices | Average Number | Total Number | Responses |
|---|---|---|---|
| Under age 5 | 1 | 140 | 160 |
| 5-9 years | 1 | 121 | 149 |
| 10-14 years | 1 | 129 | 132 |
| 15-19 years | 1 | 82 | 103 |
| 20-24 years | 0 | 34 | 86 |
| 25-34 years | 1 | 131 | 130 |
| 35-44 years | 1 | 296 | 208 |
| 45-54 years | 1 | 153 | 137 |
| 55-64 years | 1 | 42 | 79 |
| 65 & older | 0 | 25 | 68 |

| | | | |
|---|---|---|---|
| **Total Respondents: 324** | | | |